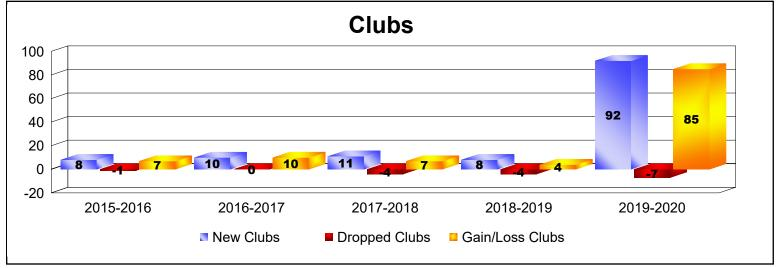
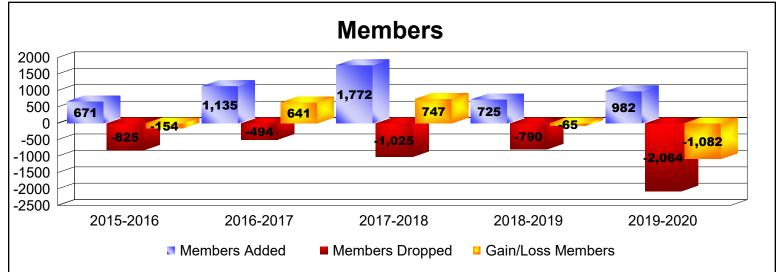
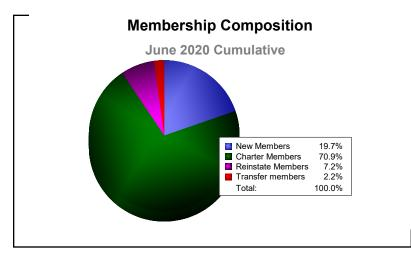
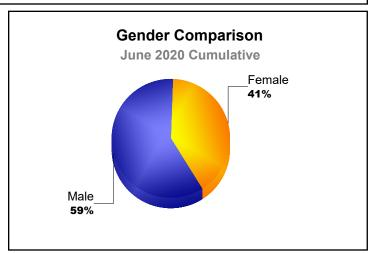
District 3233G1 As of June 2020 Cumulative

Year	New Clubs	Dropped Clubs	Gain/ Loss Clubs	New Members	Charter Members	Reinstate Members	Transfer Members	Total Member Added	Total Members Dropped	Gain/ Loss Members
2015-2016	8	-1	7	389	247	25	10	671	-825	-154
2016-2017	10	0	10	835	228	50	22	1135	-494	641
2017-2018	11	-4	7	971	729	59	13	1772	-1025	747
2018-2019	8	-4	4	488	176	47	14	725	-790	-65
2019-2020	92	-7	85	193	696	71	22	982	-2064	-1082
Average	26	-3	23	575	415	50	16	1057	-1040	17









MBR0065 Page 1 of 1 7/7/2020 3:46:30AM